

# Reading at home









### Can you read this?



# • • • Challenge.....

n Frdys Ftch hlped vryn cln nd tdy. lwys wggng hs tl, e ftchd bckts, brms nd brshs. "Wht wld w d wtht y?" hs frnds skd.

n Strdys nd Sndys, Ftch nd Bn wnt t th prk. Thy hd fn thrwng nd ftchng blls tgthr ll dy lng.





#### Decoding words

- o To begin to learn the 44 phonemes.
- o To begin blending sounds together
- To begin to build up your sight vocabulary (Red words)





#### **Understanding texts**

Sequencing events from memory

Re-enacting familiar stories

Talking about books they enjoy and characters they know

Read in sentences

Answer questions about a book (comprehension)

Use the Year Group Guides to help you with ideas to support reading

# Enjoy Reading Together

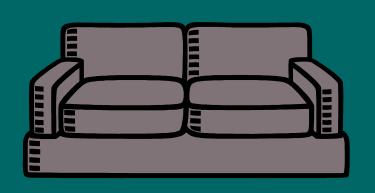








- o It doesn't have to be a story book ... reading is EVERYWHERE!
- o It doesn't have to be at the kitchen table ... it can happen ANYWHERE!
- o Keep it interesting, varied and above all FUN and RELAXING for EVERYONE.







## Read, Read, Read ...

- o Share texts together, especially in the early stages of learning to read.
- o The same book again and again is ok ... even when they are getting older.
- o Decoding is an important skill but understanding is another key skill.
- Be a role model read to your child, let them see you become immersed by a story ... get into character!

## • • • Sharing books at home

- o Discussion
- o Questions
- o Opinions

Reading diaries- an important link between home and school

### It's Not All About Books!

o Library: Join up



**Summer Reading Challenge** 

- o Newspapers and comics
- o What's on in the local area ... storytellers, theatre, drama groups etc